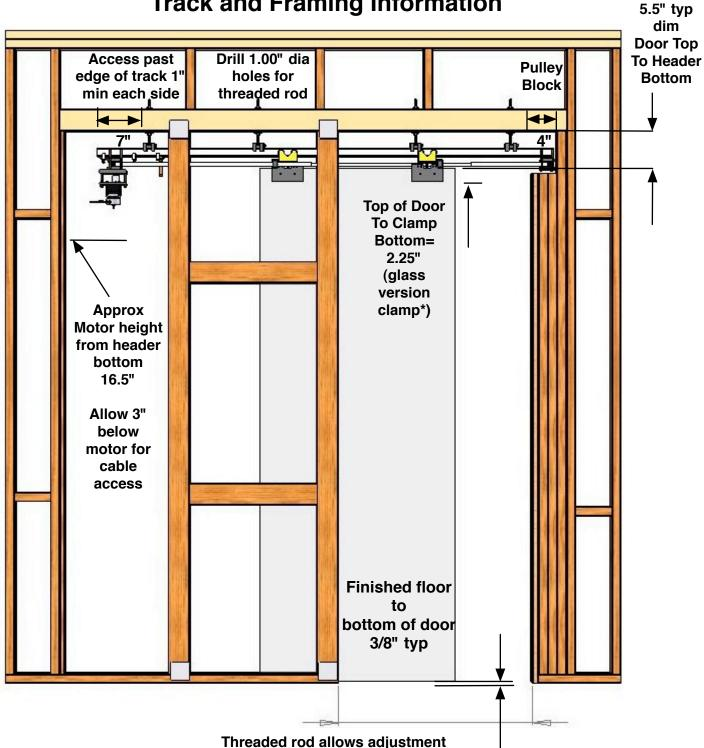
Dado Automation Track and Framing Information



up and down. Average distance from door top to header bottom is 5.5".

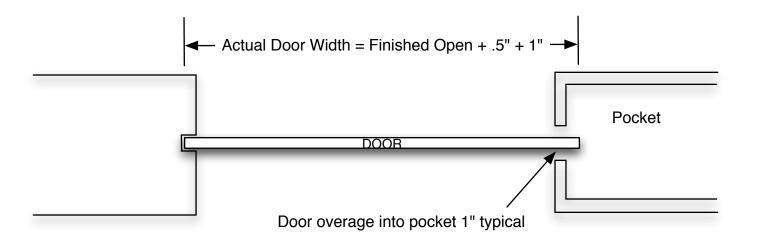
Framing is for illustration purposes only. Glass Clamp Version Shown. *Wood Clamp mounts on top of door only.

Typical track size = (Actual Door Width * 2) + 7"(motor) + 4"(pulley)

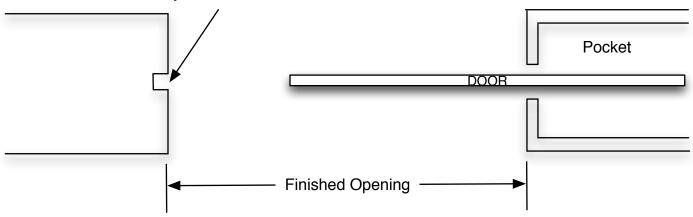
TYPICAL DOOR JAMB DIAGRAM

Use For Calculating Actual Door Size Width

(Floorplan/Top View)



Finished Jamb usually includes slot for door to recess into .5"



Track System Cross Section

